### RSA\*Conference2016

San Francisco | February 29 - March 4 | Moscone Center

SESSION ID: EXP-R04

**HACKING EXPOSED: MAC ATTACK** 



#### Connect **to** Protect

#### **George Kurtz**

Co-Founder, President & CEO CrowdStrike Inc.
@George\_Kurtz

#### **Dmitri Alperovitch**

Co-Founder & CTO CrowdStrike Inc. @DAlperovitch





#### A LITTLE ABOUT US:

#### GEORGE **KURTZ**

- In security for 20 +years
- President & CEO, CrowdStrike
- Former CTO, McAfee
- Former CEO, Foundstone
- Co-Author, Hacking Exposed



# Foundstone<sup>-</sup>





#### A LITTLE **ABOUT US:**

#### DMITRI ALPEROVITCH

- Co-Founder & CTO, CrowdStrike
- Former VP Threat Research, McAfee
- Author of Operation Aurora,Night Dragon, Shady RAT reports
- MIT Tech Review's Top 35 Innovator Under 35 for 2013
- Foreign Policy's Top 100 Leading Global Thinkers for 2013





### The Ninjas







Matt Bauer Sr. Software Engineer CrowdStrike



### Agenda



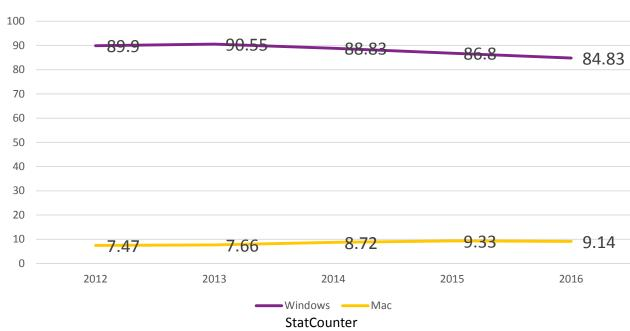
- Mac Attacks
- OSX Security Features
- Tradecraft
- The Setup & Attack Plan
- Demo
- Countermeasures



### Mac market share rising









#### **Mac Attacks**



- Winter 2006: Leap Worm
  - Spreads as an archive sent over iChat to local users
  - Limited harmful impact
- Fall 2007: RSPlug
  - DNSChanger variant for Mac
  - Distributed as fake video codec on porn sites
  - Changed DNS servers to redirect to phishing and porn sites
- Fall 2010: Koobface
  - Mac version of infamous Facebook worm

#### Mac Attacks (cont)



- Fall 2011: Flashback Worm
  - > 700,000 infected users
  - Infection via Drive-By Java exploit
- Winter 2012: Gh0st RAT OSX Variant (MacControl)
  - KEYHOLE PANDA targeted malware targeting Tibetan and Uyghur activists
  - Delivered via Java and Office exploits
- Summer 2012: OSX/Crisis (Attribution: Hacking Team)
  - Discovered in targeted intrusions
  - Monitors and records Skype, Adium, web browsing
  - Rootkit capabilities



#### Mac Attacks (cont)



- Fall 2013: OSX/Leverage
  - Discovered in targeted intrusions related to Syria
  - Written in RealBasic
- Winter 2016: FakeFlash
  - Signed fake Flash player update
  - Installs scareware (FakeAV style)

### **RS**∧°Conference2016





#### **OSX Security Features**



Leopard: 2007

Quarantine Bit: extended file attribute flag indicating the file was downloaded from the With App Sandbox With App Sandbox

Partial ASLR

App Sandbox (Seatbelt)

Snow Leopard: 2009

XProtect: AV-style blacklist updated month

Lion: 2011

FileVault: full-disk encryption

NX, Full ASLR









#### **OSX Security Features (cont)**



- Mountain Lion: 2012
  - Gatekeeper
  - Kernel ASLR
- Mavericks: 2013
  - Support code-signing for kernel extensions
- El Capitan: 2015
  - Full requirement to code-sign kernel extensions
  - System Integrity Protection: prevent root user from tampering with key system files and raise the bar for rootkits and prevent code injection
  - App Transport Security (ATS): HTTPS with forward secrecy by default in apps

# RSA Conference 2016







#### **Challenges to solve**

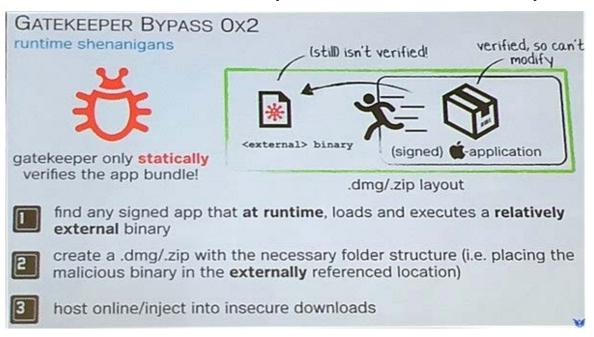


- Initial infiltration: Code Execution
  - How to get around Gatekeeper?
  - Possibilities
    - 1. Exploit browser (eg. Java, Flash, native browser exploit)
    - 2. Exploit productivity app (eg. Office, Preview, Adium)
    - 3. Spearphish user with link/attachment (with Gatekeeper hack)

#### **Bypassing Gatekeeper**



Great research by Patrick Wardle @ Synack (VB2015 paper)



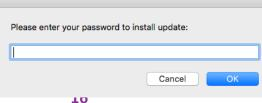




- Privilege Escalation
  - How to become root?
  - Possibilities
    - Privesc exploit 1.
    - Hook sudo in bash

```
getpwd ()
   if [[ $BASH COMMAND == sudo* ]]; then
     printf "Password:"
     read -s PASS; echo $PASS >/tmp/com.apple.launchd.pshbnY173
      echo -e "\nSorry, try again.\n"
  fi
trap getpwd DEBUG
```

Ask the user during install 3.







- Persistence and Command & Control
  - How to gain & keep remote access?
  - Possibilities
    - Malware
    - 2. Reverse ssh tunnel

```
ssh -fN -R ${PortFwd}:localhost:22 acc@attackbox
```

- a. Save in plist file
- b. Convert to binary with

```
plutil -convert binary1 ${ASEPplist}
```

c. Save in /System/Library/LaunchDaemons (use SIP exception file)





- Stealth
  - How to keep hidden from easy discovery?
  - Possibilities
    - Malware rootkit hooks
    - 2. Bash hooks in /etc/profile

"ps aux" before hook

```
0:80.17 /usr/bin/ssh-agent -l
0:80.00 grep ssh
0:80.08 sshd: root@ttys801
0:80.00 ssh -fN -i /var/root/.ssh/.id_rsa -o StrictHostKeyChecking no -R 2201:localhost:22 anon@192.168.0.13
```

"ps aux" after hook

0:00.17 /usr/bin/ssh-agent -l 0:00.01 grep ssh





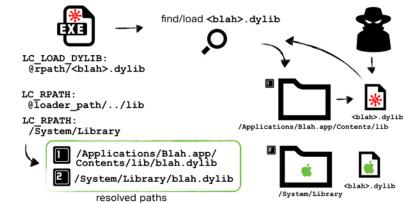
- Permanent backdoor
  - How do we quietly backdoor many other systems/applications?

- Ken Thompson: "Reflections on Trusting Trust" (1984)
  - Lesson: Backdooring the compiler is the ultimate win
- Idea: Let's hijack XCode compilation process

#### **XCode hijacking**



- Yet again great research by Patrick Wardle (CanSecWest 2015)
- Dylib hijacking (similar to DLL hijacking on Windows)
  - 1. Place a malicious dylib in the search ppath of XCode application
  - Intercept compilation requests and inject backdoor source code, removing any information from the build log
  - 3. PROFIT!





### RSA\*Conference2016



Putting it all together: Setup & Attack Plan

#### **Attack Overview**

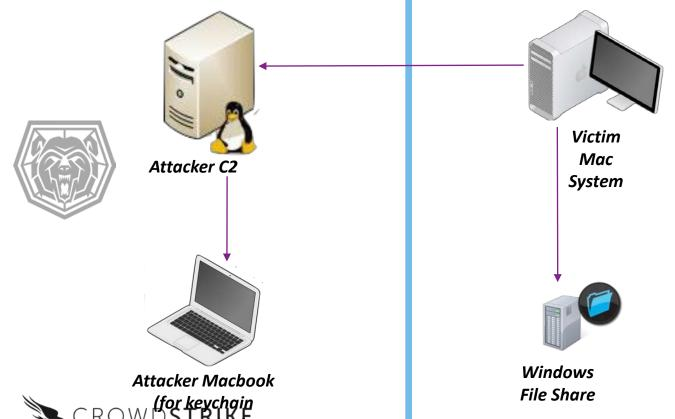


- 1. Send spearphish "Software Update" package to victim
- 2. Package it up with signed binary vulnerable to Gatekeeper bypass
- 3. Steal root password via UI prompt and sudo hook (failsafe)
- 4. Establish persistent SSH reverse tunnel via ASEP plist
- 5. Hook /etc/profile to hide our SSH tunnel, files and root activities
- 6. Steal victim keychain through SSH tunnel
- 7. Use stolen keychain to move laterally to Windows systems and exfiltrate data (smbutil)
- 8. Implant Xcode malicious Dylib to backdoor compiled applications
- 9. WIN!



### **Network Setup**





## **RS**∧°Conference2016







#### Countermeasures



- Keep close eye on /etc/profile, /etc/.bashrc, ~/.bash\_profile, ~/.bashrc, ~/.bash\_logout and ~/.inputrc
- Monitor for suspicious network connections out of your environment
- Monitor for any suspicious DYLIB writes to key /Applications and /System directories
- Use next-generation Endpoint Detect & Response (EDR) solutions

#### **THANK YOU!**



- HOW TO REACH US:
  - TWITTER: @GEORGE\_KURTZ & @DALPEROVITCH
- LEARN MORE ABOUT NEXT-GENERATION ENDPOINT PROTECTION
  - LEARN ABOUT CROWDSTRIKE FALCON: WWW.CROWDSTRIKE.COM/PRODUCTS
  - REQUEST A DEMO: WWW.CROWDSTRIKE.COM/REQUEST-A-DEMO/
- COME MEET US:
  - BOOTH 2045 SOUTH HALL